

Elkay Mounting Frame for Recessed EFR Refrigerated Coolers Model(s) MB23A

PRODUCT SPECIFICATIONS

Elkay Mounting Frame for Recessed EFR Refrigerated Coolers. Overall dimensions are 17-1/4" x 11-3/4" x 52-3/4". Made of Galvanized Steel.

Mounting Type:	Recessed Mount
Material:	Galvanized Steel
Finish:	Galvanized Steel
Dimensions:	17-1/4" x 11-3/4" x 52-3/4"
Shipping Weight:	35 lbs.

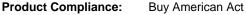
Special Note: Mounting frame included with Elkay EFRCM8CDK, EFRCM8(F)K, EFRP(C)M8K, EFRCM12(CD)K refrigerated models.

- Single-station mounting frame enables installation of recessed drinking water models.
- Compatible with specific Elkay refrigerated models; see specifications tab for details.
- Mounting frame included with specific recessed models.
- Secures directly to a variety of load-bearing surfaces.
- Refer to end product for ADA compliance information.
- Built in the USA.

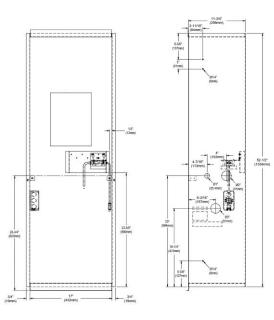


Included with Product: Mounting Frame Assembly

AMERICAN PRIDE. A LIFETIME TRADITION. Like your family, the Elkay family has values and traditions that endure. For almost a century, Elkay has been a family-owned and operated company, providing thousands of jobs that support our families and communities.



Installation Instructions (PDF)

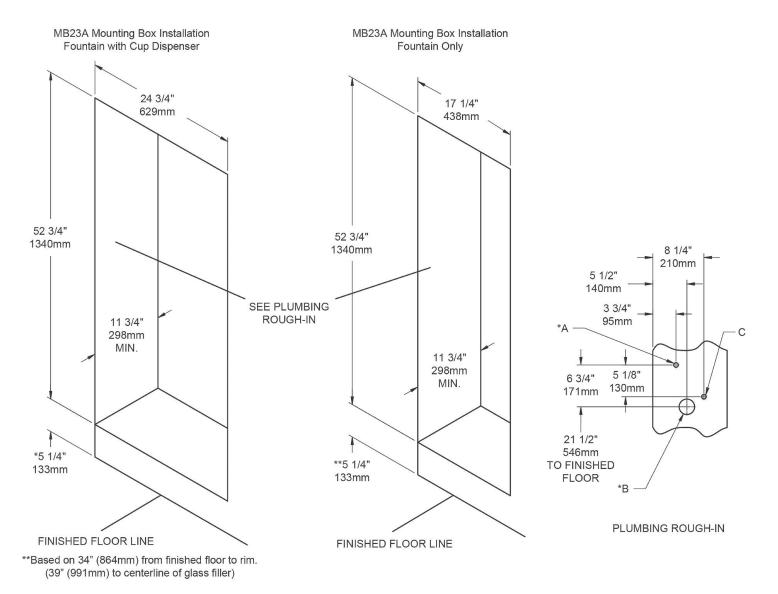


PART:	QTY:
PROJECT:	
CONTACT:	
DATE:	

In keeping with our policy of continuing product improvement, Elkay reserves the right to change product specifications without notice. Please visit elkay.com for the most current version of Elkay product specification sheets. This specification describes an Elkay product with design, quality, and functional benefits to the user. When making a comparison of other producers' offerings, be certain these features are not overlooked.



Elkay Mounting Frame for Recessed EFR Refrigerated Coolers Model(s) MB23A



LEGEND

*A = Recommended water supply location 3/8" (10mm) O.D. unplated copper tube connect, stub 1-1/2" (38mm) out from wall - shut off valve by others (left side only).
*B = Recommended location for waste outlet 1-1/4" (32mm) O.D. drain (left side only).
C = Electrical supply location (both sides).

NOTES: 1. There are holes and knockouts provided on each side of the mounting box that are intended to be used to mount the box. Use six screws or bolts (not provided). *2. Water and drain connections must be made from left side only.

In keeping with our policy of continuing product improvement, Elkay reserves the right to change product specifications without notice. Please visit elkay.com for the most current version of Elkay product specification sheets. This specification describes an Elkay product with design, quality, and functional benefits to the user. When making a comparison of other producers' offerings, be certain these features are not overlooked.