

Model ELUHWS3118

Model ELUHWS311810

GENERAL

Highest quality sink formed of #18 (1.2mm) gauge, type 304 (18-8) nickel bearing stainless steel. 2 LKWS1316SS Work Shelves included. Undermount.

DESIGN FEATURES

Bowl Depths: 7-7/8" (200mm) (ELUHWS3118), 10" (254mm) (ELUHWS311810).

Coved Corners: 1-3/4" (44mm) vertical and horizontal radius. Finish: Exposed surfaces are hand blend to a Lustrous highlighted satin finish.

Underside: Underside of sink is fully protected by heavy duty Sound Guard[™] undercoating to reduce condensation and dampen sound.

Smart Support System: Located 4-1/2" (114mm) from the top of the sink to allow use of the **LKWS1316SS** Work Shelf.

OTHER

Drain Opening: 3-1/2" (89mm).

Note: All Elkay undermount sinks are designed to affix easily to the underside of any surface countertop.

These sink comply with ASME A112.19.3-2008/CSA B 45.4-08

ACCESORIES*

				Ov		
Model Number	Description	Bowl	L	W	Depth/Thickness	Material / Finish
LKWS1316SS	Work Shelf	Both	135/16" (338mm)	15¾" (400mm)	¼" (6mm)	Polished Stainless Steel

*Length is left to right. Width if front to back.

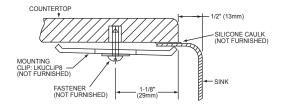
OPTIONAL ACCESSORIES

Bottom Grid: LKWOBG1316SS Cutting Boards: CB1613, CB1713, CBR1316, CBS1316 Drain: LK99 Mounting Clip: LKUCLIP8 (2 packages required) Rising Baskets: LKWRB1316SS, LKWERBSS

Utensil Caddy for Rinsing Basket: LKWUCSS

Installation Profile

The template provided with each sink provides the only type of installation recommended by Elkay.



SEE OTHER SIDE FOR PRODUCT DIMENSIONS.

In keeping with our policy of continuing improvement, Elkay reserves the right to change product specifications without notice. Please visit elkay.com for most current version of Elkay product specification sheets. This specification describes an Elkay product with design, quality and functional benefits to the user. When making a comparation of other producers' offerings, be certain these features are not overlooked.

2222 Camden Court Oak Brook, IL 60523

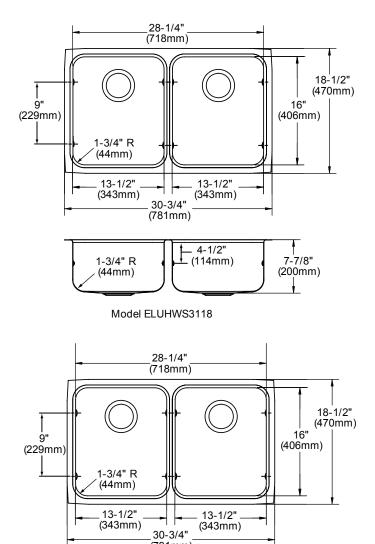
Gourmet[®] Undermount Double Bowl Sink With Work Shelf Models ELUHWS3118 and ELUHWS311810

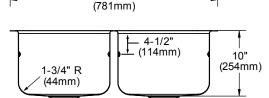


SINK DIMENSIONS*

Model	Overall		Inside Left Bowl			Inside Right Bowl			Cutout in	Minimum Cabinet
Number	L	W	L	W	D	L	W	D	Countertop	Size
ELUHWS3118	30 ^{3/} 4 (781mm)	18 ^{1/} 2 (470mm)	13 ^{1/2} (343mm)	16 (406mm)	7 ⁷ /8 (200mm)	13 ^{1/2} (343mm)	16 (406mm)	7 ^{7/8} (200mm)		36 (914mm)
ELUHWS311810	30 ^{3/} 4 (781mm)	18 ^{1/2} (470mm)	13 ^{1/} 2 (343mm)	16 (406mm)	10 (254mm)	13 ¹ /2 (343mm)	16 (406mm)	10 (254mm)	Template**	36 (914mm)

*Length is left to right. Width is front to back. **Template is packed with every sink (P/N 74180168).





Model ELUHWS311810