

model MTGFR.HSC

2000 Series Mounting Frame

FEATURES & BENEFITS

CONSTRUCTION

Constructed of heavy gauge galvanized steel, this frame provides the needed support for the remote chiller portion of the Haws HydrationStation along with added corrosion resistance for long life.

OPTIONS

For more information, visit www.hawsco.com or call (888)



SPECIFICATIONS

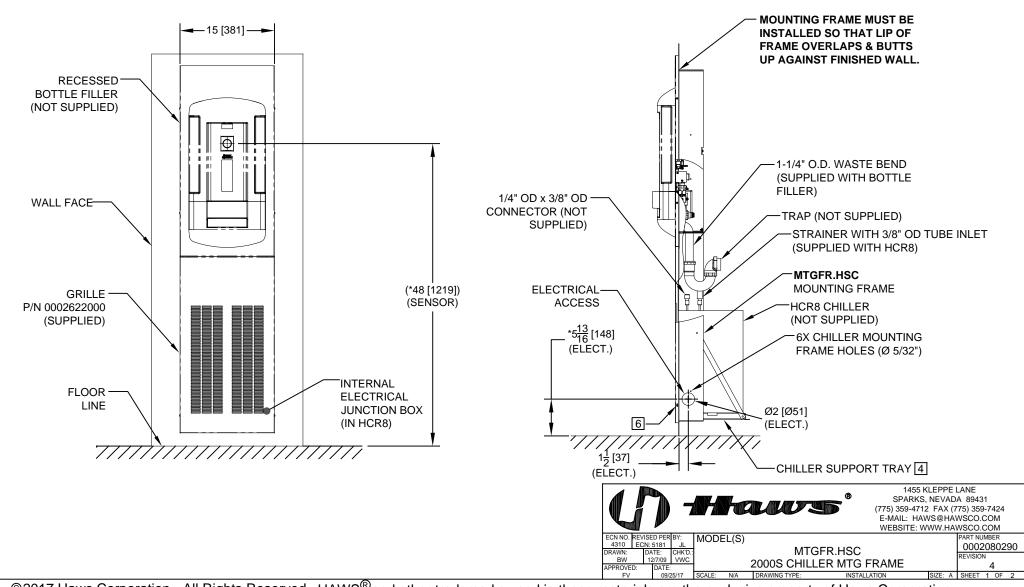
Model MTGFR.HSC, galvanized steel mounting frame with grille allows a remote chiller to be added to the 2000 series bottle filling stations.

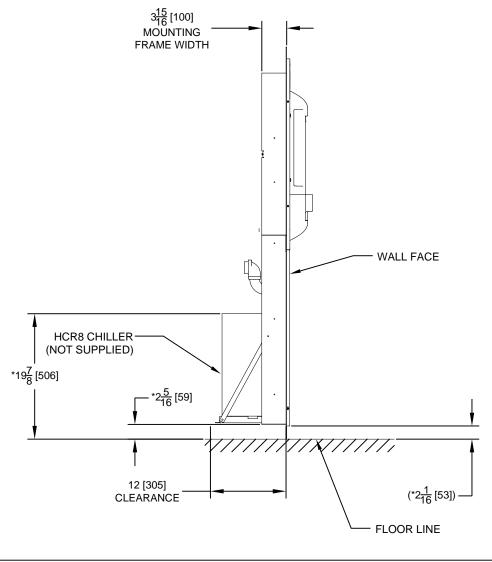
APPLICATIONS

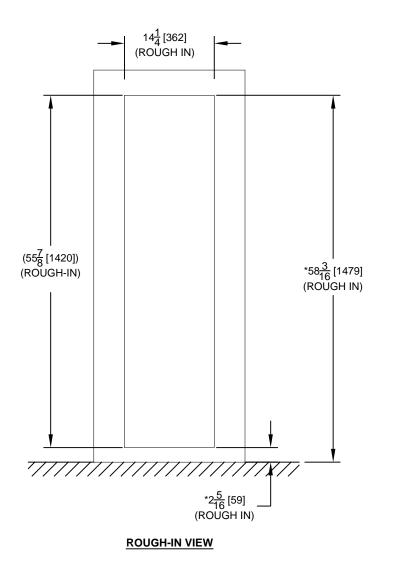
Model MTGFR.HSC mounting frame is manufactured of heavy gauge galvanized steel with pre-drilled mounting holes. For use with the Haws bottle filling stations, this mounting frame may be shipped prior to cooler for roughing-in installation.

MOUNTING FRAME INSTALLATION

- 1. SEE INSTALLATION INSTRUCTIONS RECEIVED WITH BOTTLE FILLER AND HCR8 FOR ADDITIONAL PERTINENT INFORMATION. FOR ROUGH-IN, USE THE APPROPRIATE DIMENSIONS SHOWN.
- 2. HOLD ROUGH-IN DIMENSIONS ±1/8" (3.2mm).
- 3. WHEN INSTALLING THIS UNIT LOCAL, STATE OR FEDERAL CODES SHOULD BE ADHERED TO.
 FOR DIFFERENT INSTALLATION HEIGHTS OTHER THAN SHOWN, DIMENSIONS MARKED (*) MUST BE ADJUSTED ACCORDINGLY.
- 4 ALIGN HOLES IN CHILLER SUPPORT TRAY WITH HOLES IN FRAME AND FASTEN IN PLACE WITH #10 SHEET-METAL SCREWS SUPPLIED WITH UNIT.
- 5. USE NSF-61 3/8" OD TUBING WITH SUFFICIENT PRESSURE RATING TO CONNECT CHILLER AND BOTTLE FILLER.
- 6 TO ATTACH GRILLE TO MOUNTING FRAME, SLIDE 6-32 U-NUTS (SUPPLIED), THREADED PORTION INWARD, OVER MOUNTING TABS ON FRAME. PLACE GRILLE OVER FRAME AND INSERT 6-32 SCREWS (SUPPLIED) THROUGH SLOTS IN SIDE OF GRILLE AND SCREW INTO U-NUTS.







CHILLER ELECTRICAL INSTALLATION

- POWER MATCHES VOLTAGE, PHASE AND CYCLE LISTED ON CHILLER LABEL.
- ENSURE ELECTRICAL POWER IS OFF AND 3. HARD WIRE CHILLER THROUGH ITS SIDE. WIRE IN ACCORDANCE WITH LOCAL, STATE OR FEDERAL ELECTRICAL CODES.
- TO INTERNAL JUNCTION BOX.
- 2. REMOVE FRONT PANEL TO GAIN ACCESS 4. REPLACE FRONT PANEL. DO NOT APPLY POWER UNTIL WATER SUPPLY IS CONNECTED AND ON.



1455 KLEPPE LANE SPARKS, NEVADA 89431 (775) 359-4712 FAX (775) 359-7424 E-MAIL: HAWS@HAWSCO.COM WEBSITE: WWW.HAWSCO.COM

ECN NO. REVISED PER BY: 4310 ECN: 5181 J DATE: CHK'D. 12/7/09 VWC

MODEL(S) MTGFR.HSC 2000S CHILLER MTG FRAME PART NUMBER 0002080290