

GENERAL

Good quality sink formed of #20 gauge, type 304 (18-8) nickel bearing stainless steel. Self-rimming.

DESIGN FEATURES

Bowl Depth: 7" (large bowl), 6-7/8" (small bowl).

Coved Corners: 3" vertical radius. 2-1/4" horizontal radius.

Bowl and Faucet Deck Recess: 3/16" below outside edge of

Finish: Exposed surfaces are polished to a lustrous, highlighted Celebrity bright satin finish.

Underside: Fully undercoated to dampen sound and prevent condensation.

OTHER

Drain Opening: 3-1/2".

NOTE: Unless otherwise specified, sink is furnished with 4 faucet holes as shown.

OPTIONAL ACCESSORIES

Rinsing Baskets: LKWRB1318SS (large bowl), LKWRB1316SS (small bowl), LKWERBSS (either bowl).

Utensil Caddy for Rinsing Basket: LKWUCSS. Bottom Grid: LKWBG1415SS (small bowl).

Cutting Board: CBR1316 (large bowl), CB1516 (small bowl).

This sink complies with ASME A112.19.3.

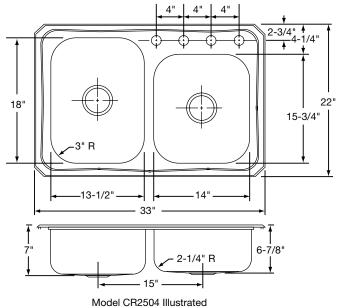


This sink is listed by the International Association of Plumbing and Mechanical Officials as meeting the requirements of the Uniform Plumbing Code.

SINK DIMENSIONS (INCHES)*

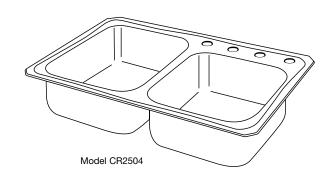
Model	Overall		Inside Left Bowl			Inside Right Bowl			Cutout in Countertop (1 ¹ / ₂ " Radius Corners)		No. of 1½" Dia. Faucet Holes	Minimum Cabinet
Number	L	W	L	W	D	L	W	D	L	W	4" Center	Size
CR250	33	22	131/2	18	7	14	15 ³ / ₄	67/8	323/8	213/8	1, 2, S2, 3, 4	36

^{*}Length is left to right. Width is front to back.

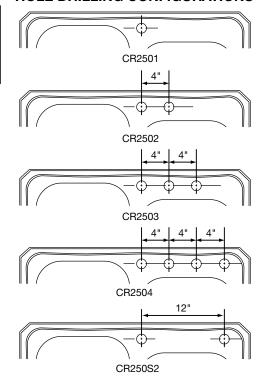


In keeping with our policy of continuing product improvement, Elkay reserves the right to change product specifications without notice.

Celebrity® Double Bowl Sink Model CR250



HOLE DRILLING CONFIGURATIONS



ALL DIMENSIONS IN INCHES, TO CONVERT TO MILLIMETERS MULTIPLY BY 25.4.

This specification describes an Elkay product with design, quality and functional benefits to the user. When making a comparison of other producers' offerings, be certain these features are not