

Gourmet Undermount Sink With Work Shelf and Perfect Drain™ Models ELUHWS1418PD and ELUHWS141810PD

GENERAL

Highest quality sink formed of #18 (1.2mm) gauge, type 304 (18-8) nickel bearing stainless steel with **Perfect Drain**. **LKWS1418SS** Work Shelf included. Undermount.

DESIGN FEATURES

Bowl Depth: 7-7/8"(200mm), Overall depth: 9-3/8"(238mm) (ELUHWS1418PD)

10"(254mm), Overall depth: 11-3/4"(298mm)(ELUHWS141810PD).

Coved Corners: 1-3/4" (44mm) vertical and horizontal radius.

Finish: Exposed surfaces are hand blended to a Lustrous (Hightlighted) Satin

finish.

Underside: Fully protected by Sound Guard® undercoating

to reduce condensation and dampen sound.

Smart Support System: Located 4-1/2" (114mm) from the top of the sink in the large bowl to allow use of the LKWS1418SS

Perfect Drain: Seamlessly welded stainless steel collar eliminates the gap between a traditional drain and the sink for a sanitary and gap free installation. Each sink shipped with one LKPD1 drain kit, or a garbage disposer

can be installed on sink bowl for user convenience.

Patent Pending

OTHER

Drain opening: 3-3/8" (86mm)

NOTE: All Elkay undermount sinks are designed to affix to the

underside of any solid surface countertop.

Waste Fitting complies with ASME A112.18.2/CAN/CSA-B125.2 Sink complies with ASME A112.19.3-2008 / CSA B45.4-08.



These sinks are listed by the International Association of Plumbing and Mechanical Officials as meeting the requirements of the Uniform Plumbing Code and the National Plumbing Code of Canada.

ACCESSORIES*

			Ove		
Model Number	Description	L	W	Depth/Thickness	Material/Finish
LKWS1418SS	Work Shelf	13-13/16" (351mm)	17-3/4" (451mm)	1/4" (6mm)	Polished Stainless Steel

^{*}Length is left to right. Width is front to back.

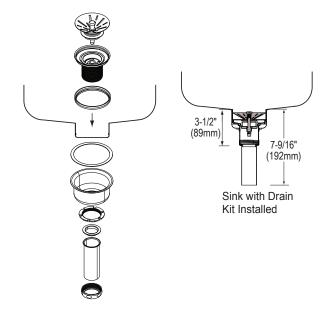
OPTIONAL ACCESSORIES

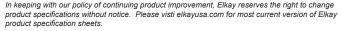
Bottom Grid: LKWOBG1418SS Cutting Boards: CBR1418, CBS1418

Mounting Clip: LKUCLIP8

Rinsing Baskets: LKWRB1418SS, LKWERBSS Utensil Caddy for Rinsing Basket: LKWUCSS







This specification describes an Elkay product with design, quality, and functional benefits to the user. When making a comparison of others producers offerings, be certain these featrues are not overlooked.



Model ELUHWS1418PD



Model ELUHWS141810PD

(7/11)

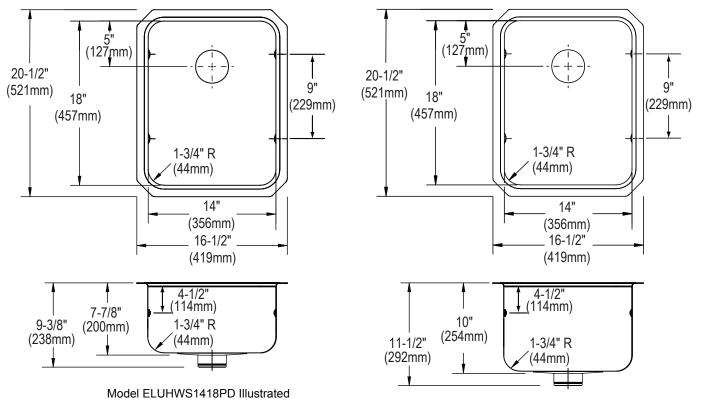


SINK DIMENSIONS*

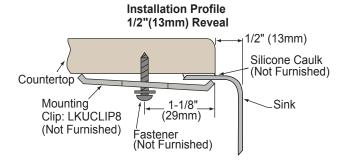
Model	Overall			Inside Bowl			Cutout in	Minimum Cabinet
Number	L	W	D	L	W	D	Countertop	Size
ELUHWS1418PD	16-1/2 (419mm)	20-1/2 (521mm)	9-3/8 (238mm)	14 (356mm)	18 (457mm)	7-7/8 (200mm)	See	21 (533mm)
ELUHWS141810PD	16-1/2 (419mm)	20-1/2 (521mm)	11-1/2 (292mm)	14 (356mm)	18 (457mm)	10 (254mm)	Template**	21 (533mm)

^{*}Length is left to right. Width is front to back.

^{**}Template #74180246 is packed with every sink.



Model ELUHWS141810PD Illustrated



Designed to affix to the underside of any solid surface countertop.

In keeping with our policy of continuing product improvement, Elkay reserves the right to change product specifications without notice. Please visti elkayusa.com for most current version of Elkay product specification sheets.

This specification describes an Elkay product with design, quality, and functional benefits to the user. When making a comparison of others producers offerings, be certain these featrues are not overlooked.