

Gourmet Undermount Sink with Perfect Drain™ Model ELU1418PD and ELUH1418PD Series

Highest quality sink formed of #18 (1.2mm) gauge, type 304 (18-8) nickel bearing stainless steel with Perfect Drain. Undermount.

Bowl Depth: 7-7/8" (200mm), Overall depth: 9-3/8" (238mm) (ELU[H]1418) 10" (254mm), Overall depth: 11-1/2" (293mm)(ELU[H]141810).

Coved Corners: 1-3/4" (44mm) vertical and horizontal radius.

Finish ELU1418: Exposed surfaces are hand blended to a Lustrous Satin finish.

Finish ELUH1418: Exposed surfaces are hand blended to a Lustrous

Highlighted Satin finish.

Underside: Fully protected by Sound Guard® undercoating

to reduce condensation and dampen sound.

Perfect Drain: Seamlessly welded stainless steel collar eliminates the gap between a traditional drain and the sink for a sanitary and gap free installation. Each sink shipped with one LKPD1 drain kit, or a garbage disposer can be installed for user convenience.



OTHER

Drain opening: 3-3/8" (86mm)

NOTE: All Elkay undermount sinks are designed to affix to the

underside of any solid surface countertop.

Waste Fitting complies with ASME A112.18.2/CAN/CSA-B125.2 Sink complies with ASME A112.19.3-2008 / CSA B45.4-08.



These sinks are listed by the International Association of Plumbing and Mechanical Officials as meeting the requirements of the Uniform Plumbing Code and the National Plumbing Code of Canada.

SINK PACKAGE(S)

MODEL	SINK	BOTTOM GRID	QTY	DRAIN	QTY
ELU1418PDBG	ELU1418PD	LKWOBG1418SS	1	LKPD1	1
ELU141810PDBG	ELU141810PD	LKWOBG1418SS	1	LKPD1	1
ELUH1418PDBG	ELUH1418PD	LKWOBG1418SS	1	LKPD1	1
ELUH141810PDBG	ELUH141810PD	LKWOBG1418SS	1	LKPD1	1

OPTIONAL ACCESSORIES

Bottom Grid: LKWOBG1418SS

Cutting Boards: CBR1418, CBS1418 (ELUH models only)

Rinsing Baskets: LKWRB1418SS, LKWERBSS Utensil Caddy for Rinsing Basket: LKWUCSS

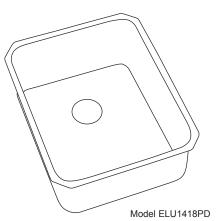
Mounting Clip: LKUCLIP8



3-1/2 (89mm) Sink with Drain Kit Installed

In keeping with our policy of continuing product improvement, Elkay reserves the right to change product specifications without notice. Please visit elkayusa.com for most current version of Elkay

This specification describes an Elkay product with design, quality and functional benefits to the user. When making a comparison of other producers' offerings, be certain these features are not



7-9/16" (192mm)

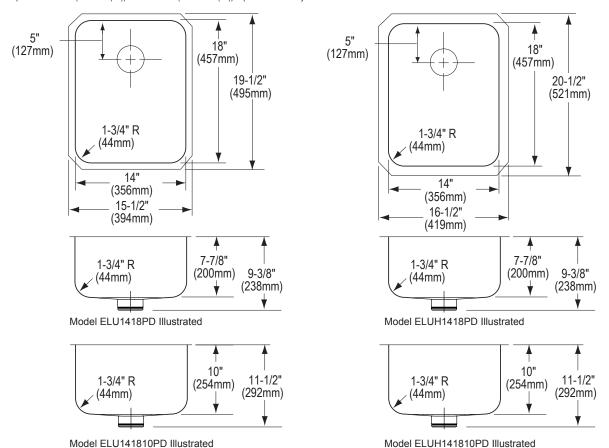


SINK DIMENSIONS*

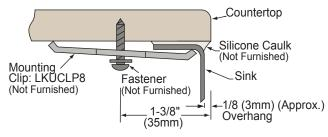
Model	Overall		Inside Bowl		Cutout in	Minimum Cabinet		
Number	L	W	D	L	W	D	Countertop	Size
ELU1418PD	15-1/2 (394mm)	19-1/2 (495mm)	9-3/8 (238mm)	14 (356mm)	18 (457mm)	7-7/8 (200mm)		21 (533mm)
ELU141810PD	15-1/2 (394mm)	19-1/2 (495mm)	11-1/2 (292mm)	14 (356mm)	18 (457mm)	10 (254mm)	See Template**	21 (533mm)
ELUH1418PD	16-1/2 (419mm)	20-1/2 (521mm)	9-3/8 (238mm)	14 (356mm)	18 (457mm)	7-7/8 (200mm)		21 (533mm)
ELUH141810PD	16-1/2 (419mm)	20-1/2 (521mm)	11-1/2 (292mm)	14 (356mm)	18 (457mm)	10 (254mm)		21 (533mm)

^{*}Length is left to right. Width is front to back.

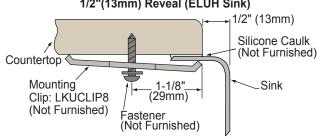
^{**}Template #74180160 (ELU1418(10)) or #74180246 (ELUH1418(10)) is packed with every sink.







Installation Profile 1/2"(13mm) Reveal (ELUH Sink)



Designed to affix to the underside of any solid surface countertop.

In keeping with our policy of continuing product improvement, Elkay reserves the right to change product specifications without notice. Please visit elkayusa.com for most current version of Elkay product specification sheets.

This specification describes an Elkay product with design, quality and functional benefits to the user. When making a comparison of other producers' offerings, be certain these features are not overlooked.