

model **3611**

ADA Vandal-Resistant Outdoor Stainless Steel Bottle Filler and Fountain

FEATURES & BENEFITS

VANDAL RESISTANT

The bubbler head, push buttons, drain strainer and access plates are locked in place, discouraging unwanted vandal tampering.

FRONT APPROACH

Face the water stations frontward and the overall footprint needed decreases, saving 33% of the hard scape required for access compliance. This also allows the fountain to be placed with its back to within 8 inches of a wall or a fence.

BOTTLE FILLER

The ADA-compliant open design bottle filling station offers a 17" high bottle area, and open sides making this push button operated bottle filling station more accessible to users.

DRINKING FOUNTAIN VALVES

The push-button activated valves offer the only all stainless steel valve body that is machined out of solid bar stock, is fully serviceable through the front of the push button assembly offering access to the water control cartridge and integral water supply strainer, and with front access to the water stream height adjustment for easy maintenance without having to remove the valve. Operating pressure range of 30 to 90 psi (2.1 to 6.2 bar).

BUBBLER HEAD

Polished chrome plated brass bubbler head with integral 5/8" dia. threaded shank for vandal resistant strength, and top-down access for nozzle replacement or water line service, with .45 gpm flow rate.

CONSTRUCTION

Heavy-duty stainless steel with silver powder-coated color finish, and stainless-steel drinking fountain bowl. Modular construction allows for easy replacement or rearrangement of drinking fountain bowls and bottle filler modules.

DRAIN CLEAN-OUT

Top-down access to the drain allows the fountain to be cleaned without taking the unit apart, good for outdoor settings with drain-clogging sand or leaves.

OPTIONS

- Pet Fountain: Model 3670, dog bowl attachment for 3600 series pedestal fountains.
- Hose Bib: Model 3660, lockable hose bib attachment for 3600 series pedestal fountains.
- Installation Aid: Model MTG.3600, mounting plate for 3600 series pedestals.

For more information, visit www.hawsco.com or call (888) 640-4297.



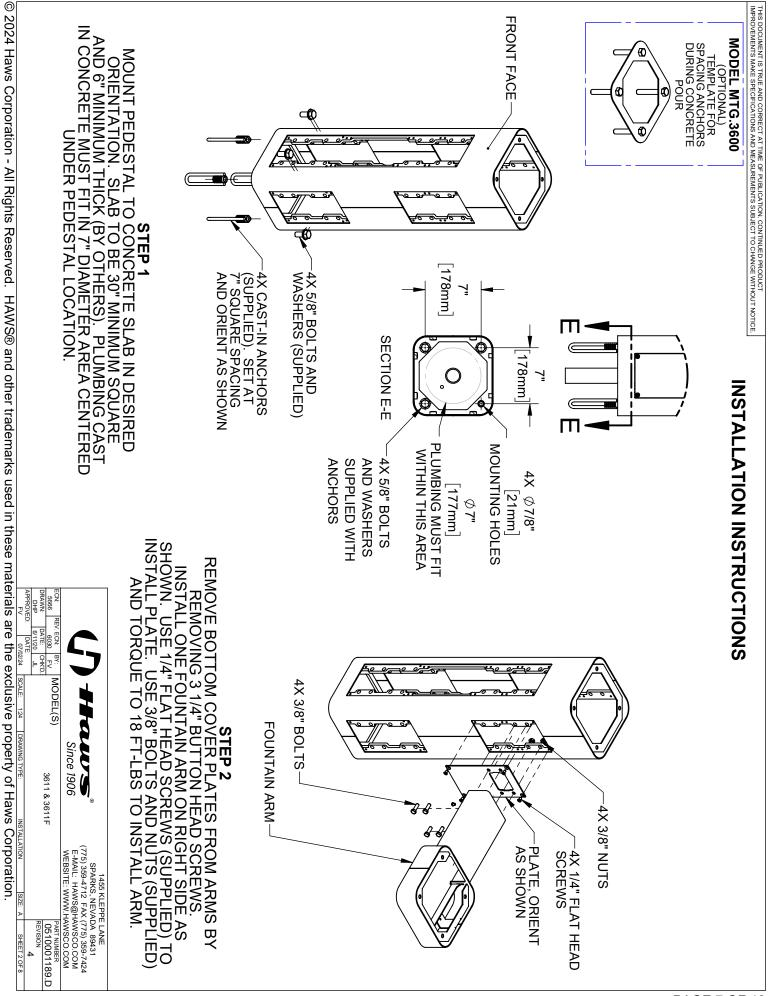
SPECIFICATIONS

Model 3611 outdoor, ADA vandal-resistant pedestal mounted bottle filler and drinking fountain shall include a heavy-duty stainless steel pedestal with matte silver powder-coating, vandal-resistant push-button operated stainless steel valves with front-accessible cartridge and flow adjustment, polished chrome-plated brass vandal-resistant shielded bubbler head with integral 5/8" dia. threaded shank and top-down access to a renewable nozzle, large-opening bottle filler with quick-fill 1 gpm flow rate, 100% lead-free waterways, polished chrome-plated vandal-resistant waste strainer with top-down clean-out access to the drain, vandal-resistant access plates, integral mounting feet, and 1-1/2" slip waste

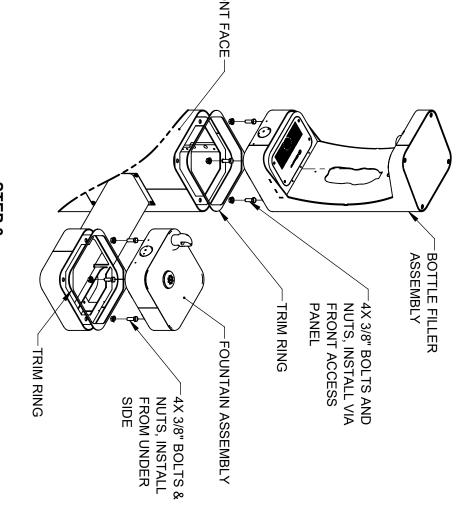
APPLICATIONS

The 3611 offers a solution for the changing needs of outdoor settings as well as outdoor wheelchair access, appealing to all users through accessibility and safety. This outdoor fountain is ideal in areas such as parks, schools, and other outdoor areas where hydration facilities are needed. Model meets all current Federal Regulations for the disabled including those in the Americans with Disabilities Act. Haws manufactures drinking fountains, faucets and electric water coolers to be lead-free by all known definitions including NSF/ANSI/CAN 61-Section 9, NSF/ANSI/ CAN 372, California Proposition 65, and the Federal Safe Drinking Water Act. Product is compliant to California Health and Safety Code 116875 (AB 1953-2006), and 116876 (AB 100) "NSF/ANSI/CAN 61: Q \leq 1".





INSTALLATION INSTRUCTIONS



STEP 3

PLACE SQUARE TRIM RING ON BOTTOM OF BOTTLE FILLER AND PLACE BOTTLE FILLER ON TOP OF PEDESTAL, FACING THE FRONT. USE 3/8" BOLTS AND NUTS VIA THE FRONT ACCESS PANEL TO SECURE BOTTLE FILLER TO PEDESTAL. PLACE TRIM RING AND INSTALL FOUNTAIN ON ARM AS SHOWN. CAREFULLY CENTER BOTTLE FILLER, FOUNTAIN, SHOWN. CAREFULLY CENTER BOTTLE FILLER, FOUNTAIN, AND TRIM RINGS, THEN TORQUE BOLTS/NUTS TO 18 FT-LBS

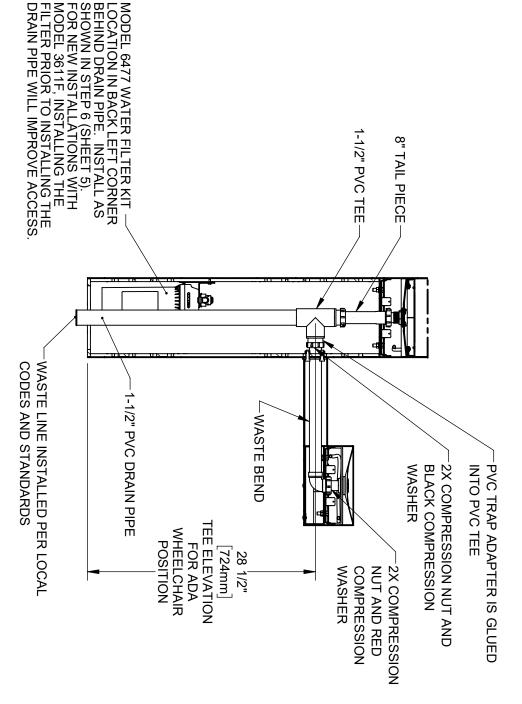
DRAWN: DHP	5666	ECN:						
DATE: 6/11/20	6030	REV. ECN:	4	(_		
CHK'D.:	Ę	BY:		7	_	J		
	3611 & 3611F	(S) Tadow	Office 1900	Since 1906		⊕		
REVISION	0510001189.D	PART NUMBER	WEBSITE: WWW.HAWSCO.COM	E-MAIL: HAWS@HAWSCO.COM	(775) 359-4712 FAX (775) 359-7424	SPARKS, NEVADA 89431	1455 KLEPPE LANE	

SHEET 3 OF 8

© 2024 Haws Corporation - All Rights Reserved. HAWS® and other trademarks used in these materials are the exclusive property of Haws Corporation.

PAGE 8 OF 13

INSTALLATION INSTRUCTIONS



MODEL 3611F (WITH FILTER) SHOWN

STEP 4

INSTALL SUPPLIED DRAIN COMPONENTS AS SHOWN. RED COMPRESSION WASHERS ADAPT FROM 1-1/4" TO 1-1/2" AT EACH DRAIN TAIL PIECE. BLACK COMPRESSION WASHERS ARE USED IN TRAP ADAPTERS AT TEE. USE APPROPRIATE PVC CEMENT TO MAKE SOLVENT CEMENT CONNECTIONS.TRIM WASTE BEND AND/OR TAIL PIECE LENGTH IF REQUIRED. NOTE THATEXTRA PARTS MAY BE INCLUDED TO FACILITATE OTHER CONFIGURATIONSOF THIS FOUNTAIN

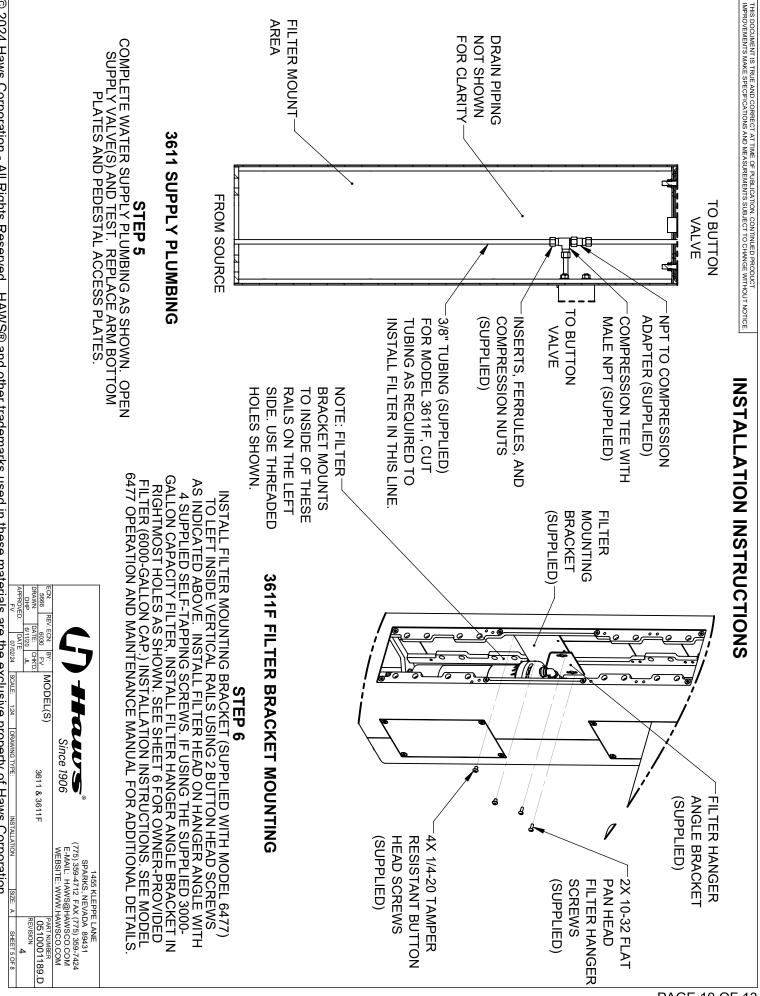
2024 Haws Corporation - All Rights Reserved. HAWS® and other trademarks used in these materials are the exclusive property of Haws Corporation.

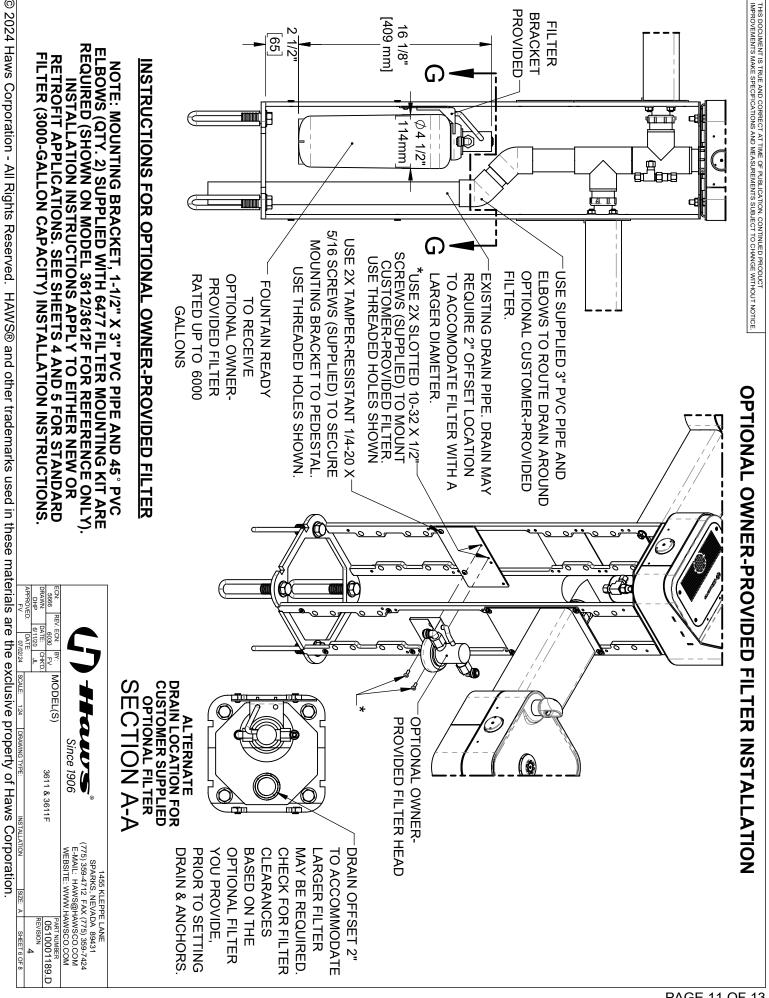
V/V/V	5666	N: REV						
DATE.	6030	REV. ECN:	4		9	_		
כבקק	F۷	BY:		7		J	,	
001100111	3611 & 3611 F	MODEL(S)	Since 1300	Since 1906		⊕		
	0510001189.D	PART NUMBER	WEBSITE: WWW.HAWSCO.COM	E-MAIL: HAWS@HAWSCO.COM	(775) 359-4712 FAX (775) 359-7424	SPARKS, NEVADA 89431	1455 KLEPPE LANE	

SHEET 4 OF 8

PAGE 9 OF 13

© 2024 Haws Corporation - All Rights Reserved. HAWS® and other trademarks used in these materials are the exclusive property of Haws Corporation.

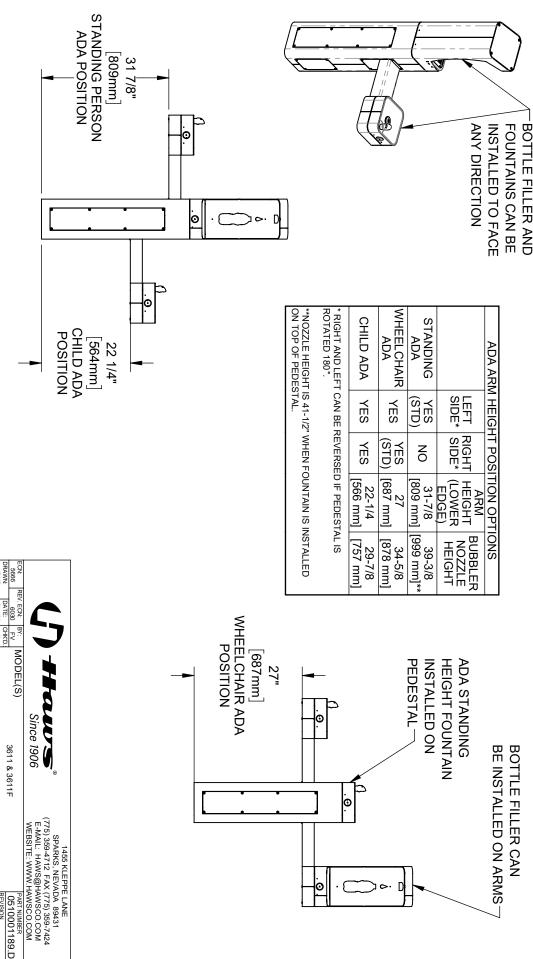




NOTES ON OPTIONAL CONFIGURATIONS

HERE ARE A FEW EXAMPLES. CONFIGURATIONS OTHER THAN THAT SHOWN COMPLIANCE WITH ADA REGULATIONS. IT IS THE RESPONSIBILITY OF THE INSTALLER TO UNDERSTAND LOCAL, STATE, AND FEDERAL REGULATIONS AS APPLICABLE IF INSTALLING THIS FOUNTAIN IN CONFIGURATIONS OTHER HAWS 3600/3600F SERIES OUTDOOR FOUNTAINS ARE MODULAR AND CAN BE ASSEMBLED AND CONFIGURED MANY DIFFERENT WAYS. DISPLAYED IN THE INSTALLATION INSTRUCTIONS FOR THE 3611/3611F MAY AFFECT

THAN THAT INDICATED ON SHEET 1 (PAGE 6 OF 13)



THIS DOCUMENT IS TRUE AND CORRECT AT TIME OF PUBLICATION, CONTINUED PRODUCT IMPROVEMENTS MAKE SPECIFICATIONS AND MEASUREMENTS SUBJECT TO CHANGE WITHOUT NOTICE.

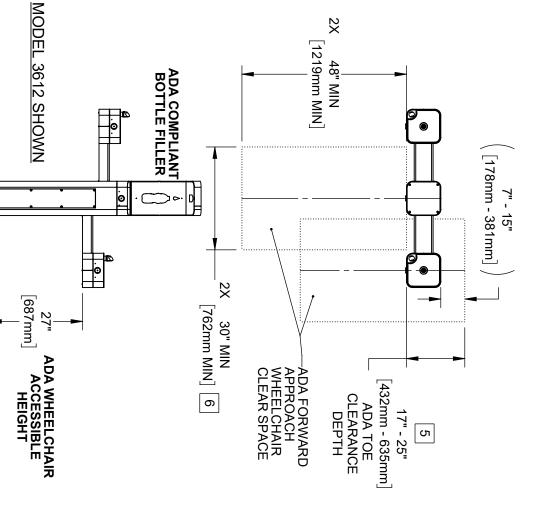
NOTES:

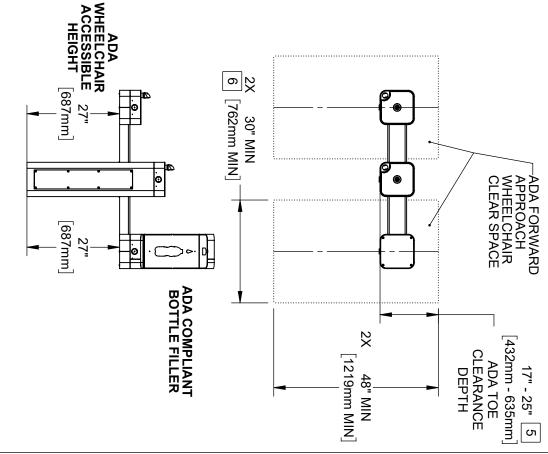
- CLEAR FLOOR SPACES APPLY FOR ALL MODELS WITH A DRINKING FOUNTAIN OR BOTTLE FILLER INSTALLED AT ADA WHEELCHAIR ACCESSIBLE HEIGHT AND PEDESTAL MOUNTED BOTTLE FILLERS.

 4. ORIENTATION OF CLEAR FLOOR SPACE IS DEPENDENT ON THE FOUNTAIN OR
- 4. ORIENTATION OF CLEAR FLOOR SPACE IS DEPENDENT ON THE FOUNTAIN OR BOTTLE FILLER ORIENTATION.
- 5 SOME CALIFORNIA JURISDICTIONS MAY REQUIRE 18" MIN
- SOME CALIFORNIA JURISDICTIONS MAY REQUIRE 32" MIN

တ

REFER TO ADA STANDARDS AND/OR YOUR LOCAL BUILDING CODE FOR CLEAR SPACE GUIDELINES FOR PARALLEL APPROACH.





MODEL 3612 ALTERNATE CONFIGURATION SHOWN

THESE HAWS MODELS ARE FULLY COMPLIANT WITH THE FEDERAL 2010 AMERICANS WITH DISABILITIES ACT (ADA) ACCESSIBILITY REQUIREMENTS WHEN INSTALLED AS SHOWN HERE AWNEN INSTALLED AS SHOWN HERE AWNEN INSTALLED AS SHOWN HERE TO LOCAL, AND ACCESS. IT IS THE RESPONSIBILITY OF THE INSTALLER TO ADHERE TO LOCAL, STATE, AND FEDERAL CODES WHEN INSTALLING THIS UNIT. DISTANCE TO SURROUNDING OBJECTS, APPROACH SURFACES, ETC. SHOULD BE CONSIDERED.

© 2024 Haws Corporation - All Rig							MODEL 3612 SHOWN				
ghts										_	
© 2024 Haws Corporation - All Rights Reserved. HAWS® and other trademarks used in these materials are the exclusive property of Haws Corporation				•			[68/mm] HEIGHT	ACCESSIBLE	27" ADA WHEELCHAIR		
mater		Ą	Ġ	al.	56	E 0 2					
ials a	F۷	APPROVED: DATE:	DHP		66	ı					
re the	07/02	DATE:	6/11/20 JL	DATE: CHKID	6030 FV NODEL(S	ECN.	4				
exc	/24 SC.		= 1	Ź	7.	Ž.	1		J	,	
lusiv	07/02/24 SCALE: 1:28 DRAWING TYPE:				טטבר(
e pro	8 DR/				Ů	2		-			
perty	AWING TYF						Since 1906				
of H	ıΨ			3011003011	0		1906				
aws	INS			00117	0011				•		
Corp	INSTALLATION						> Ū	, (7			
oration	2						EBSITE	5) 359-4	SPAR	146	
on.	SIZE: A						. WWW.	1712 FA	KS, NEV	35 KLEP	
	-		REVISION	5	051	DATA	WEBSITE: WWW.HAWSCO.CON	(775) 359-4712 FAX (775) 359-742	SPARKS, NEVADA 89431	1455 KLEPPE LANE	
	SHEET 8 OF 8	4	ž	000	05100011891	GOOM! IN TOVO	0.COM	359-742	3431	ıπ	
	30			į	ŏ J			4			